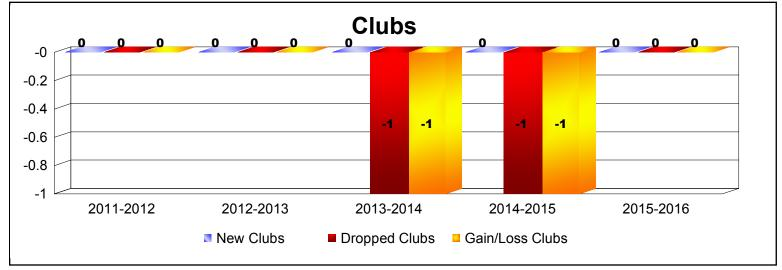
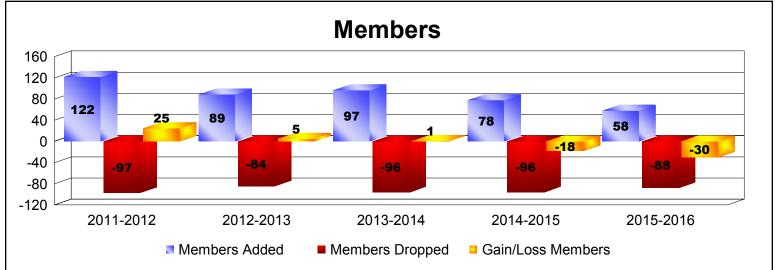
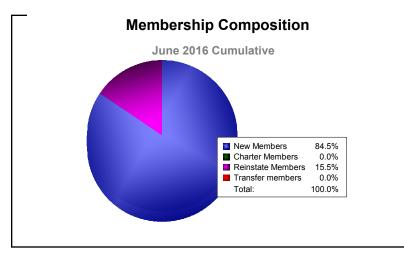
District 14 H

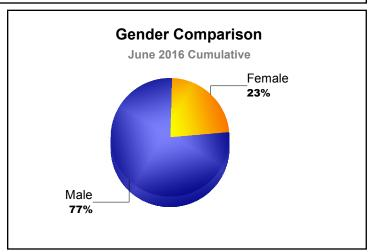
As of June 2016 Cumulative

Year	New Clubs	Dropped Clubs	Gain/ Loss Clubs	New Members	Charter Members	Reinstate Members	Transfer Members	Total Member Added	Total Members Dropped	Gain/ Loss Members
2011-2012	0	0	0	115	0	5	2	122	-97	25
2012-2013	0	0	0	81	1	3	4	89	-84	5
2013-2014	0	-1	-1	86	0	1	10	97	-96	1
2014-2015	0	-1	-1	63	3	12	0	78	-96	-18
2015-2016	0	0	0	49	0	9	0	58	-88	-30
Average	0	0	0	79	1	6	3	89	-92	-3









MBR0065 Page 1 of 1 9/15/2016 10:46:01AM